
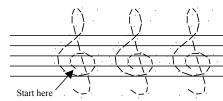
## The Staff - Treble Clef

A **clef** appears at the beginning of each staff. The clef shown here is a **treble clef**.

Each note on the treble clef staff has a letter name.




1. Practice drawing the treble clef sign by tracing over the guidelines. Draw five more in the remaining space.



2. Draw a treble clef at the beginning of the staff and write the letter name of each note.



**3.** Draw the treble clef at the beginning of the staff and then draw the notes indicated. If a note can be drawn in more than one place on the staff, choose which one you want to draw.



A C E F D B A F D G

**4.** Draw the treble clef at the beginning of the staff. Write the letter name for each note, then circle the higher note in each pair.



**5.** Draw the treble clef at the beginning of the staff.

Write the letter name for each note, then circle the lower note in each pair.